

RENOVATION





THE PROBLEM

'We wanted to create a Jack-and-Jill arrangement with two doors'

THE SOLUTION

'When we embarked on converting seven studio flats into a family home, we wanted both the master bedroom and the guest bedroom to have access to the en suite, as when Nickhas a very early start, he uses the guest bedroom.


Having two doors throws up its layout challenges but rather than tuck the shower into a corner, our interior designer, Sidika Owen (studiosidika.com), suggested centring it in the middle of the room. It was a bold move but it meant that we could have a really spacious, walk-through




FOCUS ON CREATING A WALK-THROUGH SHOWER

Important points to consider when opting for this sleek, contemporary approach

- A walk-through shower adds a luxurious, spa-like feel to a bathroom. The space doesn't have to be huge, but you will need to ensure that you can create a layout that allows easy access from either side.
- A sleek, frameless option will help make the space feel larger, drawing the focus to the perimeter of the space. You might also consider making a statement with the shower surround, such as a metal frame style to
- introduce a subtle industrial aesthetic.
- The shower area will need to be fully waterproofed using a wet room kit, which can be trimmed down to suit the size of the area. The shower featured here uses a kit that creates a one-way slope towards a slim rectangular drain close to the wall.
- Consider using honed tiles on the floor to avoid it becoming too slippery.





ABOVE The brushed stainless steel finish adds to the luxurious vibe in Emma and Nick's en suite

MPRO two outlet, two handle thermostatic bath valve and handset, £808, Crosswater RIGHT 'The frameless glass shower screen ensures uninterrupted sightlines, adding to the feeling of space'


Oslo wet room panel by Majestic Showers, £2,160, Alternative Bathrooms. MPRO fixed head, £329, Crosswater

66 Moving the shower into the centre of the room was a complete game-changer, giving us a fabulous walk-through design that makes a focus of the beautiful tiles 99

EMMA ROBERTS, HOMEOWNER



KEY SURFACES



LEFT TO RIGHT Walls Salt I pure flat emulsion, £56.50 for 2.5ltr,
Paint & Paper Library Floor and shower tiles 41zero42 Pulp collection
tiles, from £55.50sq m, Parkside Reeded tiles Parallel reeded
White tiles, from £61.83sq m, Parkside

BATHROOM SOURCEBOOK

Taps and shower mixer and shower head, Crosswater (crosswater.co.uk). Wet room panel, Alternative Bathrooms (alternativebathrooms.com). Towel rail, Vogue (vogueuk.com). Bath, Victoria + Albert (vandabaths.com)